


BEHTAR RAASTE BADHTA BHARAT

Bharat Road Network Limited

Result Update | May 2018

Safe Harbour





This presentation and the accompanying slides (the "Presentation"), which have been prepared by Bharat Road Network Limited (the "Company") solely for information purposes and do not constitute any offer, recommendation or invitation to purchase or subscribe for any securities, and shall not form the basis or be relied on in connection with any contract or binding commitment what so ever. No offering of securities of the Company will be made except by means of a statutory offering document containing detailed information about the Company.

This Presentation has been prepared by the Company based on information and data which the Company considers reliable, but the Company makes no representation or warranty, express or implied, whatsoever, and no reliance shall be placed on, the truth, accuracy, completeness, fairness and reasonableness of the contents of this Presentation. This Presentation may not be all inclusive and may not contain all of the information that you may consider material. Any liability in respect of the contents of, or any omission from, this Presentation is expressly excluded.

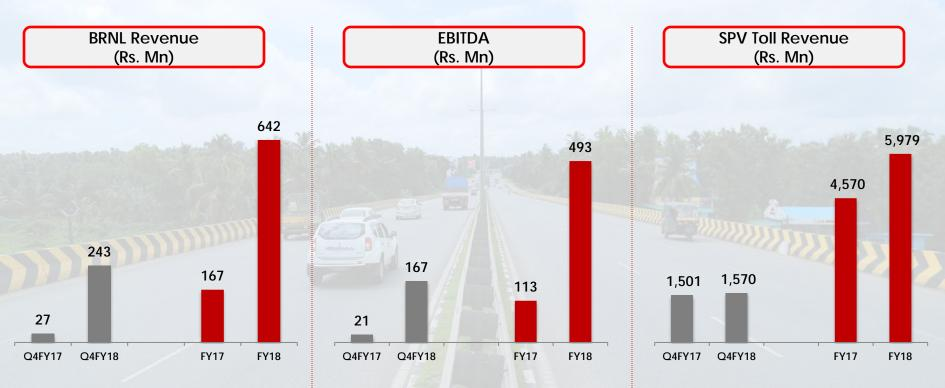
Certain matters discussed in this Presentation may contain statements regarding the Company's market opportunity and business prospects that are individually and collectively forward-looking statements. Such forward-looking statements are not guarantees of future performance and are subject to known and unknown risks, uncertainties and assumptions that are difficult to predict. These risks and uncertainties include, but are not limited to, the performance of the Indian economy and of the economies of various international markets, the performance of the industry in India and world-wide, competition, the company's ability to successfully implement its strategy, the Company's future levels of growth and expansion, technological implementation, changes and advancements, changes in revenue, income or cash flows, the Company's market preferences and its exposure to market risks, as well as other risks.

The Company's actual results, levels of activity, performance or achievements could differ materially and adversely from results expressed in or implied by this Presentation. The Company assumes no obligation to update any forward-looking information contained in this Presentation. Any forward-looking statements and projections made by third parties included in this Presentation are not adopted by the Company and the Company is not responsible for such third party statements and projections.

Q4 & FY18 Financial Performance (Standalone)







Key Developments Since IPO





- ❖ PORTFOLIO CONSOLIDATION : ACQUISITION OF BALANCE STAKE IN THE GIPL
 - ✓ Acquisition of 51% stake in Guruvayoor Infrastructure Pvt Ltd from KMC
- ❖ FAVOURABLE ARBITRATION CLAIM AWARD
 - ✓ SJEPL Received favourable arbitration award of Rs. 1040 mn in Sep-17
- ❖ INCREASING FINANCIAL EFFICIENCIES REFINANCING AND REPRICING RESULTING IN ANNUALISED SAVINGS OF ~ 730 MN
 - ✓ Refinancing of SJEPL loan of Rs. 111,00 mn @ 9.5% per annum Reduction of 280 bps
 - ✓ Interest Rate reset in GAEPL (200bps), KEPL (190 bps) and GIPL (108bps)
- ❖ ROBUST TRAFFIC AND REVENUE GROWTH
 - ✓ Average Daily Traffic growth of 8.16% and Toll Revenue growth of 32% in FY18;
 - ✓ Kurukshetra Expressway project witnessed highest traffic growth of 24%, followed by 17% in Mahkaleshwar



Agenda



BRNL - Company Overview



Project Portfolio



Financial Performance & Quarter Highlights





BRNL - India's leading BOT Road Developer





Promoted by Srei India's leading holistic infrastructure institution with AUM of ~ INR 470 Bn

Existing portfolio of 6 BOT projects

Diversified portfolio spread across states of Uttar Pradesh, Kerala, Haryana, Madhya Pradesh,


Maharashtra and Odisha

Partnerships with experienced EPC players

Annual Toll Revenue Collection Rs. 5,979 mn

Riding on Road towards Growth





Acquisition of balance 51% stake in Guruvayoor Infrastructure Private Ltd.

Shares listed on NSE and BSE



2011 – 2015 Next Level of Growth Awarded SJEPL BOT road projects in Odisha

Awarded STPL project

Commercial Operation of MTPL, GIPL and KEPL project

Incorporated in 2006

GIPL project in Kerala

MTPL in Madhya Pradesh

GAEPL project in Uttar Pradesh and KEPL in Haryana

2006 - 2010 Break-Through



Diversified Project Portfolio





6 Projects of INR 68 bn Aggregating to Total 2,095 Lane Km

Existing BOT Projects (As on March'18)	State	NH/SH	Lane (Km)	Project Cost (Rs. Mn)	BRNL stake (%)	BRNL Investment (Rs. Mn)	Partners Investment# (Rs. Mn)		
Shree Jagannath Expressways (SJEPL)	Odisha	NH-5	401	18,711	40%	592	1,949		
Ghaziabad Aligarh Expressway (GAEPL)	U.P	NH-91	505	19,291	39%	1,754	4,723		
Guruvayoor Infrastructure (GIPL)	Kerala	NH-47	260	7,212	73.99%\$	2,991	-		
Kurukshetra Expressway (KEPL)	Haryana	Haryana	Haryana	NH-71	333	10,381	49%	2,296	2,392
Mahakaleshwar Tollways (MTPL)	ITPL) M.P		196	3,304	48%	1,120	1,068		
Solapur Tollways (STPL)*	Maharashtra	NH-9	400*	8,826*	99%	2,942	-		
			2,095	67,725		11,695	11,302		



^{*}under completion

[#] Includes investment by Srei

^{\$} Acquisition of Balance 26% is under progress

Our Key Strengths





ATTRACTIVE ASSET PORTFOLIO WITH LONG RESIDUAL LIFE

- 5 out of 6 Assets already operational; 6th to commence operations by Dec 2018
- Young Assets with average residual period of ~18 years*

STRONG AND EXPERIENCED CORPORATE PROMOTER

- SREI one of India's leading infrastructure financing institution
- Deep relationship across infrastructure value chain

END TO END PROJECT MANAGEMENT CAPABILITIES

- Strong asset management and execution capabilities
- In-house experienced O&M team

FINANCIAL ENGINEERING & PROJECT ADVISORY


- Dedicated Debt Syndication team for optimizing interest cost
- Concession management, Claim management, Project supervision & Project Advisory

TECHNOLOGICAL EXCELLENCE

- · In-house dedicated team for incubating and implementing cutting edge technology
- · Develop customised solution based on project requirement to maximise operational efficiency



Growth Drivers







ENHANCE STAKE IN ASSETS AND INORGANIC GROWTH

- Consolidate ownership in existing assets
- •Leverage core competencies by way of acquisition of cash generating assets



OPTIMIZE FINANCIAL STRUCTURE

• Exploring options for refinancing to lower borrowing costs and improve cash flows



ROBUST POTENTIAL IN SECTOR

- Pick up in Road project award; Govt. targets to develop 83,767 Km highways in 5 years
- Opportunity for future growth through judicious bidding



Project Snapshot ...





	Asset details	SJEPL	GAEPL	GIPL	KEPL	MTPL	STPL
	State	Odisha	U.P.	Kerala	Haryana	M.P	Maharashtra
≅	NH/SH no.	NH-5	NH-91	NH-47	NH-71	SH-27	NH-9
deta	BRNL stake	40.00%	39.00%	100% ^{\$}	49.00%	48.00%	99.02%
Asset details	Other shareholders group	Simplex -34%; Galfar -26%	PNC -35%; Galfar -26%	N.A	JMC and others -51%	Varaha -13.26% Galfar & Others -38.74%	N.A.
	Lane kms	401	505	260	333	196	400^
⊆	Appointed date	14-Dec-11	25-Feb-11	22-Sep-06	10-May-11	26-May-09	3-Jun-14
Concession terms	First Provisional COD	12-Jan-17	23-Jun-15	4-Dec-11	24-Aug-13	19-Nov-10	31-Dec-18*
onc	Concession period	26years	24years	21yrs 9mths	28years	25years	25years
	Residual life (as of Mar 18)	20yrs 8mths	17yrs 11mths	11yrs 2mths	22yrs 1mth	17yrs 2mths	22yrs 2mths
	Project Cost [#]	18,712	19,291	7,212.	10,381	3,304	8,826.20##
financials As on Mar'18	Grant	1,774	3,032	-	-	-	
Project financials (Rs. mn) - As on Mar18	Debt o/s	10,289	12,051	4,318	6,962	1,636	2,897
Pro (Rs. r	Sponsors Fund	2,541	6,476	2,992	4,688	2,189	2,942

[^] Under-completion; *STPL has vide letter dated March 3, 2018 requested for extension of time for execution of Milestone III to Dec 31, 2018.



[#]Upto Final CoD or March 31, 2018 ##Estimated project cost of construction as per STPL loan facility

[§]Current holding at 73.99%; Acquisition of Balance is under progress

SJEPL - Shree Jagannath Expressways Pvt. Limited







#1: 6 Laning of Chandikhole Bhubaneswar Section of NH-5

Link for Map view

Project Snapshot

- Located on the NH-5 between Chandikhol and Bhubaneswar
- End point of the project a major intersection, NH-200 & NH-5A cross NH-5
- NH-200 connects Daiteri mines and then runs towards Raipur, proposed smart cities

- Expansion of Paradeep port; ramp up cargo handling capacity to 330 mn tonne
- Capacity expansion plan in Kalinga Nagar SEZ, major steel cluster near Chandikhol
- Revival in Iron ore cargo volume at Paradeep port to 8.51 MT vs 2.27 MT a year ago
- Info valley, IT SEZ with a township of 500 acres land in western parts of Bhubaneswar
- Bhubaneswar selected for smart city project with a proposal of over USD 708mn



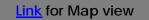
GAEPL - Ghaziabad Aligarh Expressways Pvt. Ltd.







#2: 4/6 Laning of Ghaziabad-Aligarh Section of NH - 91



Project Snapshot

- Located on the NH-91, connects Ghaziabad to Aligarh in UP
- Ghaziabad is hub of engineering, electronics, and leather and textile goods
- Aligarh is an important business centre of Uttar Pradesh and is a big centre of zinc die casting

- Ghaziabad & Aligarh to be developed as Smart Cities and are also identified under AMRUT
- Govt is developing integrated industrial township in Greater Noida, come up by end of 2019
- Delhi-Ghaziabad-Meerut Rapid Rail Transit Corridor project implemented by National Capital Region Transport Corporation Limited (NCRTC)



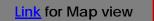
GIPL - Guruvayoor Infrastructure Pvt. Ltd.







#3: 4 Laning of Thrissur - Angamali, NH47



Project Snapshot

- GIPL Project Road is a part of NH-47 which originates at Kanyakumari and ends at Salem
- Connects Kochi, Thrissur and Coimbatore; runs in proximity to Cochin Refinery & Cochin Port

- Export bound traffic from key regions like Salem, Coimbatore, Kozhikode etc.
- Kochi smart city, focusing on IT/ITES/allied services, is likely to be completed by 2020
- BPCL Kochi refinery is expected to expand its capacity from 9.5 MT to 15.5 MT
- Proposed KINFRA Gem and Jewellery park to be set up in 10 acres of land at Puzhakkalpadam, Thrissur District



KEPL - Kurukshetra Expressway Private limited







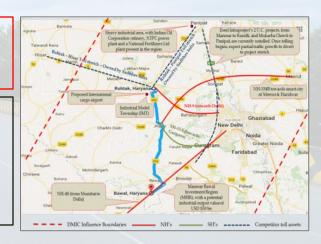
#4: 4 Laning of Rohtak-Bawal section of NH-71

Link for Map view

Project Snapshot

Part of NH-71, starts at Jalandhar & ends NH-8 near Bawal; connects Moga, Sangrur & Rohtak

- MBIR, investment region selected in 1st phase of DMIC, is serviced by the KEPL Project road
- Proposed IMT project in Rohtak, envisage to have campuses for large industries, like Maruti
- An international cargo airport and aircraft maintenance hub is proposed in Rohtak, Haryana



MTPL - Mahakaleshwar Tollways Private Limited







#5: 4 Laning of Indore - Ujjain Road on SH-27

Link for Map view

Project Snapshot

- Connects Rajasthan in north & Maharashtra in south, cities Ujjain, Indore & Pitampur
- Indore, largest and most populous city in Madhya Pradesh qualified for Smart Cities Mission
- SEZ Indore, a busy hub, is serviced by the MTPL Project Road

- Under UIG program of JNNURM, approved 5 projects includes cities like Bhopal, Indore & Ujjain
- Construction of IT parks in 4 major cities of the state Indore, Gwalior, Bhopal and Jabalpur
- 9 formal approved SEZs; proposed to be set up in MP includes IT/ITES SEZ at Indore
- Plans to upgrade existing apparel clusters at Indore & Jabalpur; develop 2nd textile park



STPL - Solapur Tollways Private Limited







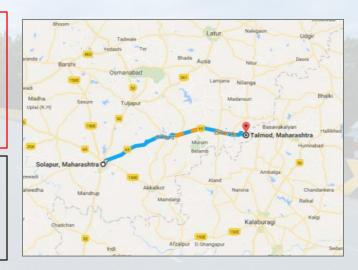
#6: 4 Laning of Solapur Maharashtra/Karnataka Border Section of NH9

Link for Map view

Project Snapshot

- Connects west & east passing major cities such as Vijayawada, Hyderabad, Pune
- NH-9 & Mumbai-Pune Exp Highway intersect at Pune
- Provide connectivity to Mumbai and nearby ports
- Solapur District is home to weaving loom industry and other manufacturing industries

- Solapur is shortlisted for the smart city project among 10 cities of Maharashtra
- State govt proposed enhancement of airports (Solapur, Shirdi, Chandrapur, etc)
- Development of Solapur Pune bypass road will boost the state's infrastructure





Q4 & FY18 Result Highlights (Standalone)





Particulars	Q4FY18	Q4FY17	YoY	Q3FY18	QoQ	FY18	FY17	YoY
Total Income from Operations	126.9	32.0	297%	30.0		333.3	142.8	133%
Other Income	116.6	(5.1)		184.2		308.4	24.5	
REVENUE	243.5	26.9	805%	214.2	14%	641.7	167.3	284%
Operating Expenses	76.3	5.9		28.9		149.0	53.9	
EBITDA	167.2	21.1	692%	185.3	-10%	492.8	113.4	335%
EBITDA margin	69%	78%	-	86%	-	77%	68%	-
Interest	30.7	2.1		32.2		87.3	85.9	
Depreciation	0.1	0.04		0.1		0.3	0.1	
РВТ	136.4	18.9	622%	152.9	-11%	405.2	27.4	1379%
Тах	39.8	1.8		44.1		116.0	5.4	
Profit After Tax	96.7	17.1	465%	108.9	-11%	289.1	22.0	1214%
PAT Margin	40%	64%	-	51%	-	45%	13%	-
Cash Profit	96.8	17.2	463%	109.0	-11%	289.5	22.08	1211%

Profitability Trend (Consolidated)





				N3. IV
Postiguios	FY18	FY17	FY16	FY15
Particulars	As per	As per IND AS As per IGA		IGAAP
Total Income from Operations	1,532.1	14,15.2	7.5	84.3
Other Income	975.1	12.6	35.0	0.0
REVENUE	2,507.2	1,427.8	42.5	84.3
Operating Expenses	1,090.4	1,148.1	36.6	93.3
EBITDA	1,416.8	279.7	5.9	(9.0)
EBITDA margin	56.5%	19.5%	13.8%	-
Interest	438.6	311.9	34.8	10.0
Depreciation	4.3	0.3	0.0	0.1
Profit/ (Loss) before share of Associates	973.9	(32.5)	(28.9)	(19.0)
Share of Profit & (Loss) of Associates	(626.7)	(584.6)	(414.8)	(193.4)
Profit/ (Loss) before tax	347.2	(617.1)	(443.7)	(212.4)
Tax (including Deferred Tax)	115.7	5.9	0.0	0.0
Profit/ (Loss) After Tax	231.4	(623.2)	(443.7)	(212.4)

Balance sheet Highlights (Consolidated-IND AS)





Particulars	March 31, 2018	March 31, 2017
Shareholder's Fund	11,752.4	4,725.5
Total Borrowings	10,044.7	5,582.0
Other non-current liabilities	229.0	1,766.0
Other current liabilities	3,668.4	233.9
TOTAL LIABILITIES	25,694.5	12,307.4

T-		RS. IVIN
Particulars	March 31, 2018	March 31, 2017
Non-current assets	21,633.8	11,670.5
Current assets	4,060.7	636.9
Current Investment	1,388.8	81.0
Inventories	0.0	0.0
Trade receivables	1,037.4	47.7
Cash and bank balances	152.3	192.3
Other current assets	1,482.2	315.9
TOTAL ASSETS	25,694.5	12,307.4

Toll collection Trend



Re Mn





Project	SJEPL - Shre	e Jagannath	Expressways F	Pvt. Limited	
Period	FY16	FY17	FY18	YoY Growth	
Q1	203	230	356	55%	
Q2	197	226	344	52%	
Q3	209	211 *	378	79%	
Q4	230	298	418*	40%	
Total	839	965	1,496	55%	

Project	GIPL - Gı	uruvayoor Infr	astructure Pvt	. Limited
Period	FY16	FY17	FY18	YoY Growth
Q1	288	303	320	6%
Q2	286	304	322	6%
Q3	288	242	336	39%
Q4	295	304	365 *	20%
Total	1,157	1,154	1,343	16%

Project	MTPL - Ma	MTPL - Mahakaleshwar Tollways Private Limited										
Period	FY16	FY17	FY18	YoY Growth								
Q1	56	21	61	194%								
Q2	51	56	56	1%								
Q3	56	43	71	66%								
Q4	62	59	75	26%								
Total	225	178	262	47%								


	KS. IVIII										
GAEPL	GAEPL - Ghaziabad Aligarh Expressways Pvt. Limited										
FY16	FY17	FY18	YoY Growth								
25	344	478	39%								
306	330	444	35%								
336	366 *	512	40%								
343	440	500	14%								
1,010	1,480	1,934	31%								

	KEPI	KEPL - Kurukshetra Expressway Private Limited											
	FY16	FY17	FY18	YoY Growth									
	183	194	227	17%									
1	178	185	217 *	17%									
ı	195	193*	243	26%									
	175	222	257	16%									
	731	794	944	19%									

^{*} Includes Demonitisation claims from NHAI

Operating Assets Performance- SPV at 100%





			Q4 F	Y18			FY18				FY17							
Particulars	GAEPL	GIPL	KEPL	MTPL	SJEPL	TOTAL	GAEPL	GIPL	KEPL	MTPL	SJEPL	TOTAL	GAEPL	GIPL	KEPL	MTPL	SJEPL	TOTAL
Total Revenue	536	395	301	77	768	2,077	2,177	1,444	1,090	272	2,071	7,054	2,449	1,239	922	186	1,509	6,306
Toll Revenue	500	350	252	75	393	1,570	1,934	1,343	944	262	1,496	5,979	1,480	1,154	794	178	144*	3,749
EBITDA	462	(88)	232	61	467	1,135	1,857	814	738	209	1,539	5,157	1,433	674	571	129	1,330	4,136
EBITDA %	86%	(22%)	77%	80%	61%		85%	56%	68%	77%	74%		58%	54%	62%	69%	88%	
Finance Cost	408	651	241	43	152	1,495	1,606	1,024	1,069	210	1,368	5,277	1,905	505	1,136	259	1,323	5,128

^{*} Total Revenue of SJEPL was Rs 965mn in FY16-17, as upon PCOD Rs 821mn has been capitalised

Operating Assets Performance -SPV Proportionate



#

Particulars	Q4 FY18						FY18						FY17					
	GAEPL 39%	GIPL 73.99%#	:	MTPL 48%	SJEPL 40%	TOTAL	GAEPL 39%	GIPL 73.99%#	KEPL 49%	MTPL 48%	SJEPL 40%	TOTAL	GAEPL 39%	GIPL 49%	KEPL 49%	MTPL 48%	SJEPL 40%	TOTAL
Total Revenue	209	292	147	37	307	992	849	1068	534	131	828	3,410	955	607	452	89	604	2,707
Toll Revenue	195	258	123	36	157	769	754	994	463	126	598	2,935	577	565	389	86	57	1,674
EBITDA	180	(65)	114	29	187	445	724	603	362	100	616	2,405		330	280	62	532	1,762

[§]Current holding at 73.99%, Acquisition of Balance 26% is under progress



Company:

BRNL Rharat Road Network Ltd

Bharat Road Network Limited

Mr. Sanjay Mittal sanjay.mittal@brnl.in

5B, North East Block , Vishwakarma, 86 C Topsia Road (S), Kolkata, West Bengal 700046 Tel No. 033 6602 3226 www.brnl.in

Investor Relations Advisors:



Stellar IR Advisors Pvt. Ltd.

Mr. Vikash Verma / Mr. Abhishek Bhatt <u>Vikash.verma@stellar-ir.com / abhishek@stellar-ir.com</u>

B-707, Kanakia Wall Street, Andheri (East), Mumbai 400 093 Tel. No. 022 62398019

www.stellar-ir.com 27